
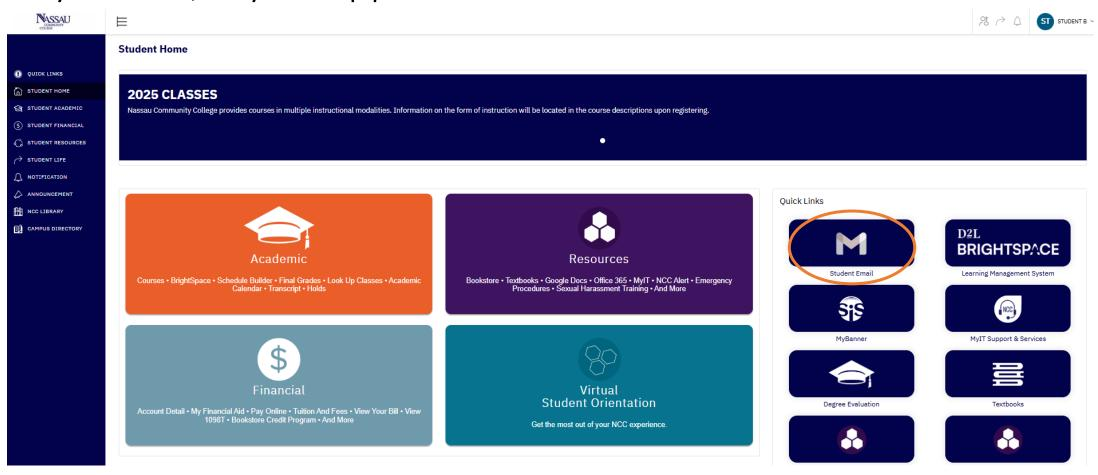
How to Log-in to your student portal, MYNCC from www.ncc.edu



Student ID as Username: N00_____ Add your 6-digit DOB as your Password: MMDDYY




Included in the Student Home: Academic, Resources and Financial. Also, under Quick Links: Student Email, BrightSpace, MyBanner, MyIT Support & Services and more



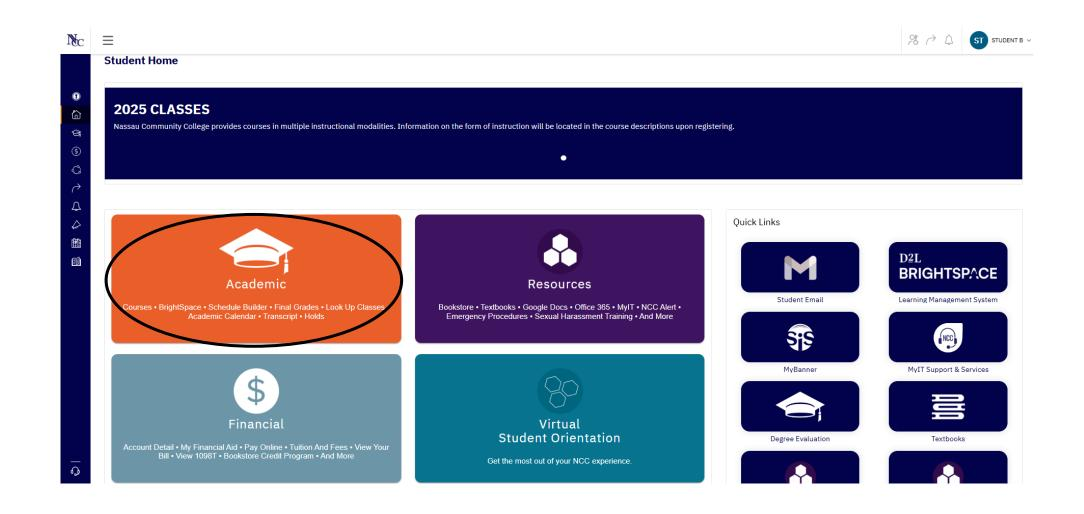
Student Home

Popular options under Quick Links

- Student Email: All emails to and from the college. Open regularly recommended
- BrightSpace: Learning Management System to access class materials for Asynchronous and Synchronous
- SiS-MyBanner: Access to Personal Information, Student and Financial Aid links
- MyIT Support & Services: Include General Technology Help, Banner and Software Support and NCC website Support and Software Request, etc.
- Degree Evaluation: A tool use to analyze your program requirements including your progress
- Verify my Fafsa: Form to verify your Financial Aid



Select Academic to see features



Student Academic and myBanner

Features in myBanner allows access to: Add or Drop; Class Withdrawal; Degree Evaluation; Apply for Graduation; Unofficial and Official Transcript; How to view your schedule and other tools.....

Features under Student Academic:
Academic Calendar – key dates
BrightSpace - class materials for Asynchronous and Synchronous classes
Schedule Builder - a tool to help you create an initial schedule
Military Registration Certification – request form















Here's an overview of what myBanner allows you to do

- Add or Drop Classes allows you to register, drop and add new courses
- Class Withdrawal allows you to make your request after drop/add period
- Degree Evaluation allows you to view your academic progress for your program
- Apply for Graduation
- Transcript for an unofficial and official
- How to view your schedule options and other tools.....

